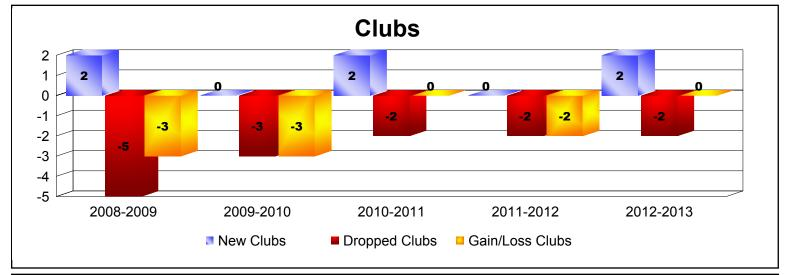
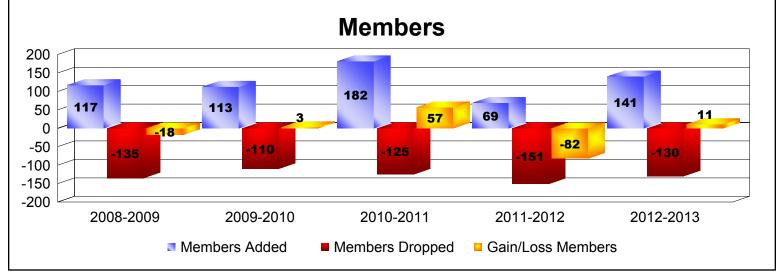
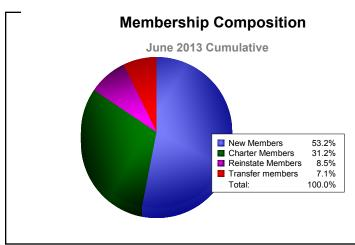
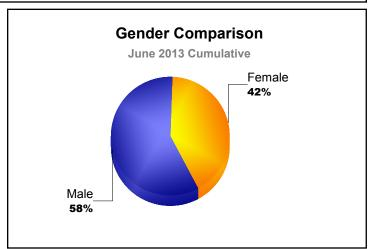
District O 4 As of June 2013 Cumulative

Year	New Clubs	Dropped Clubs	Gain/ Loss Clubs	New Members	Charter Members	Reinstate Members	Transfer Members	Total Member Added	Total Members Dropped	Gain/ Loss Members
2008-2009	2	-5	-3	72	40	3	2	117	-135	-18
2009-2010	0	-3	-3	107	0	2	4	113	-110	3
2010-2011	2	-2	0	106	46	20	10	182	-125	57
2011-2012	0	-2	-2	53	0	6	10	69	-151	-82
2012-2013	2	-2	0	75	44	12	10	141	-130	11
Average	1	-3	-2	83	26	9	7	124	-130	-6









MBR0065 Page 1 of 1 9/12/2013 11:21:58AM